HARVIA CILINDRO

HPCE66400M

The Cilindro Black Steel PC 66 E heater brings the benefits of a large stone surface to small saunas. THE PC 66 E heater has a tall and narrow design, making it a perfect replacement for wallmounted heaters. The Impressive look is highlighted by stylish black steel color that provides a modern touch for your sauna.

Advantages

- Narrow and tall design that brings benefits of a large stone surface to small saunas
- Stylish black steel color provides a modern touch for your
- Fits into various types of sauna interiors and installations
- Can be embedded in sauna benches
- Requires a separate control unit (sold individually)



 ϵ

Features

Main material: Steel Net weight (kg): 12.2 H x W x D: 1340.0 x 255.0 x 255.0 mm Installation location: Floor

ID	GTIN	Output (kW)	Sauna room size min - max m3
HPCE66400M	6417659026444	6.6 KW	5.0-9.0

Related products







HPC2



HPC3



HPC3L



HPC2L

Spare parts

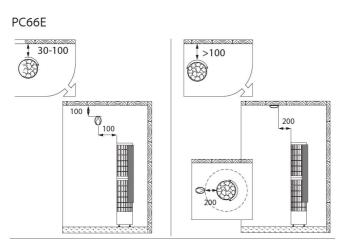
Product	ID	Pcs
Heating element 2200W/230V	ZSC-022	3
Temperature sensor 135C with cable	WX255	1
Thermostat knob Vega 2009	ZSB-115	1
Timer knob Vega 2009	ZSB-125	1
Timer 4h+8h	ZSK-510	1
Thermostat/overheating limiter switch	ZSK-520	1
Bracket for capillary sensor	ZSC-145	1

Technical details

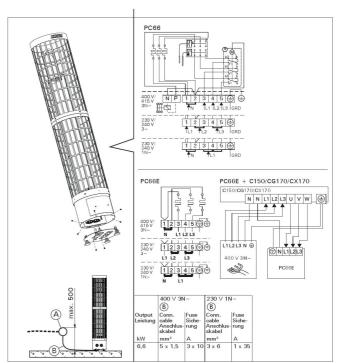
Technical data	Type / attribute	HPCE66400M
	Color	Black Steel
	Power output	6.6 KW
	Stone sizes	Ø5–10 cm
	Stone amount (kg)	120
Dimensions	Product width	255
	Product height	1340
	Product depth (mm)	255
	Net weight (kg)	12.2
	Gross weight	14
	Package width	300
	Package height	1375
	Package depth	300
Safety and installation dimensions	Safety distance front (non-combustible materials)	100
	Safety distance front (combustible materials)	100
	Safety distance side (non-combustible materials)	100
	safety distance to the side wall (combustible materials)	100
	Safety distance behind (non-combustible materials)	100
	Safety distance (Ceiling)	950
	Room min. height(depends on connections and therefore from output, star/delta)	1900
	Installation opening height	1900
	Installation opening width	455
	Installation opening depth	385

www.harvia.com print date : 04.07.2023

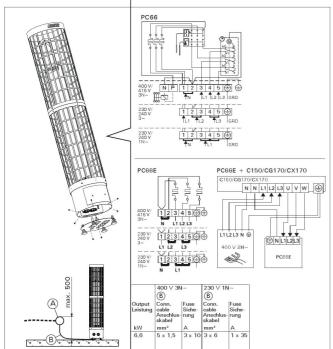
Technical images



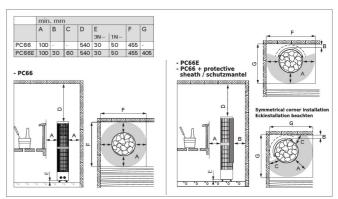
Installing the sensor (all dimensions in millimeters)



Electrical connections



Electrical connections



Safety distances (all dimensions in millimeters

www.harvia.com print date : 04.07.2023